TLM8

CE

DIGITAL/ANALOG WEIGHT TRANSMITTER - 8 INDEPENDENT CHANNELS



MODBUS RTU



DESCRIPTION

- mounting on Omega/DIN rail or junction box for field mounting (on request box versions).
- Weighing system with 8 independent reading channels with display of the total weight.
- The TLM8 transmitter allows to have same benefits and performance of an advanced digital weighing system even using analog load cells.
- Dimensions: 148x92x60 mm.
- Backlit graphic LCD display, transmissive STN, white on blue, 128x64 pixel resolution, 60x32 mm visible area.
- Five-key keypad for the system calibration. ×.
- TEST key for direct access to the diagnostic functions.
- Extractable screw terminal boards.

INPUT/OUTPUT

- Current or voltage 16 bit analog output
- RS485 serial port for communication via ModBus RTU protocol, ASCII Laumas bidirectional or continuous one way transmission.
- 5 relay digital outputs controlled by the setpoint values or via . protocols.
- 3 optoisolated PNP digital inputs: status reading via serial communication protocols.
- 8 load cell dedicated inputs.





LAUMAS Elettronica srl • Phone: (+39) 0521 683124 • Fax (+39) 0521 681091 UFFICIO VENDITE ITALIA: commerciale@laumas.it • EXPORT SALES DEPARTMENT: sales@laumas.it ISO 9001 ISO 14001

8+3 PVC fittings for sheath

IP67 VERSION BOX (on request)

8+3 PG9 cable glands-plugs

TLM8 DIGITAL/ANALOG WEIGHT TRANSMITTER - 8 INDEPENDENT CHANNELS



	DESCRIPTION	CODE
	RS485 port. Baud rate: 2400, 4800, 9600, 19200, 38400, 115200 (bit/s). 16 bit analog output Current: 0÷20 mA; 4÷20 mA (up to 400 Ω). Voltage: 0÷10 V; 0÷5 V (min 2 kΩ)	TLM8
	CANopen port. Baud rate: 10, 20, 25, 50, 100, 125, 250, 500, 800, 1000 (kbit/s). The instrument works as <i>slave</i> in a synchronous CANopen network. Equipped with RS485 serial port. and analog output.	TLM8CANOPEN
	DeviceNet port. Baud rate: 125, 250, 500 (kbit/s). The instrument works as <i>slave</i> in a DeviceNet network. Equipped with RS485 serial port. and analog output.	TLM8DEVICENET
	CC-Link port. Baud rate: 156, 625, 2500, 5000, 10000 (kbit/s). The instrument works as <i>Remote Device Station</i> in a CC-Link network and occupies 3 stations. Equipped with RS485 serial port. and analog output.	TLM8CCLINK
TLAND onoridus Cor	PROFIBUS DP port. Baud rate: up to 12 (Mbit/s). The instrument works as <i>slav</i> e in a Profibus-DP network. Equipped with RS485 serial port. and analog output.	TLM8PROFIBUS
	Modbus/TCP port. Type: RJ45 10Base-T or 100Base-TX (auto-sensing) The instrument works as <i>slave</i> in a Modbus/TCP network. Equipped with RS485 serial port. and analog output.	TLM8MODBUSTCP
	Ethernet TCP/IP port. Type: RJ45 10Base-T or 100Base-TX (auto-sensing). The instrument works in an Ethernet TCP/IP network and it is accessible via web browser. Equipped with RS485 serial port. and analog output.	TLM8ETHETCP
	2x Ethernet/IP ports. Type: RJ45 10Base-T or 100Base-TX (auto-sensing) The instrument works as <i>adapter</i> in an Ethernet/IP network. Equipped with RS485 serial port. and analog output.	TLM8ETHEIP
	2x PROFINET IO ports. Type: RJ45 100Base-TX The instrument works as <i>device</i> in a Profinet IO network. Equipped with RS485 serial port. and analog output.	TLM8PROFINETIO
	2x EtherCAT ports. Type: RJ45 10Base-T or 100Base-TX (auto-sensing) The instrument works as <i>slave</i> in an EtherCAT network. Equipped with RS485 serial port. and analog output.	TLM8ETHERCAT
	2x POWERLINK ports. Type: RJ45 10Base-T or 100Base-TX (auto-sensing) The instrument works as <i>slave</i> in a Powerlink network. Equipped with RS485 serial port. and analog output.	TLM8POWERLINK
	2x SERCOS III ports. Type: RJ45 10Base-T or 100Base-TX (auto-sensing) The instrument works as <i>slave</i> in a Sercos III network. Equipped with RS485 serial port. and analog output.	TLM8SERCOS

ISO 9001 ISO 14001



CERTIFICATIONS

OIML	OIML R76:2006, III class, 3x10000 divisions 0.2 μ V/VSI	
	CERTIFICATIONS ON REQUEST	
М	Initial verification (Legal Metrology)	
c RL us	UL Recognized component - Complies with the United States and Canada regulations	
EAC	Complies with the Eurasian Custom Union regulations (Russia, Belarus, Kazakhstan)	

TECHNICAL FEATURES

Power supply and consumption		12÷24 VDC ±10%; 5 W	
Number of load cells • Load cells supply		up to 16 (350 Ω) - 4/6 wires • 5 VDC/240 mA	
Linearity • Linearity of the analog output		<0.01% full scale • <0.01% full scale	
Thermal drift • Thermal drift of the analog output		<0.0005% full scale/°C • <0.003% full scale/°C	
A/D Converter		8 channels - 24 bit (16000000 points) - 4.8 kHz	
Divisions (with measure range ± 10 mV and sensitivity 2 mV/V)		±999999 • 0.01 μV/d	
Measure r	range	±39 mV	
Load cell's sensitivity		±7 mV/V	
Conversion per second		600/s	
Display range		±999999	
Decimals • Display increments		0÷4 • x1 x2 x5 x10 x20 x50 x100	
Digital filter • Conversion rate		0.006÷7 s • 5÷600 Hz	
Relay logic outputs		n. 5 - 115 VAC/150 mA	
Optoisolated logic inputs		n. 3 - 5÷24 VDC PNP	
Serial ports		RS485	
Baud rate		2400, 4800, 9600, 19200, 38400, 115200 (bit/s)	
Analog output		16 bit = 65535 divisions. 0+20 mA; 4+20 mA (up to 400 $\Omega)$ 0+10 V; 0+5 V (min 2 k $\Omega)$	
Humidity (condensate free)		85%	
Storage temperature		-30°C +80°C	
Working temperature		-20°C +60°C	
	Polov digital outputo	5 001/40 001/20/450 4	
	Relay digital outputs	n. 5 - 30 VAC, 60 VDC/150 mA	
c FL us	Working temperature	-20°C +50°C	
	Power supply device marked "LPS" (limited power source) or "Class 2"		

Power supply device marked "LPS" (limited power source) or "Class 2"

METROLOGICAL SPECIFICATIONS OF TYPE-APPROVED INSTRUMENTS

Applied standards	2014/31/UE - EN45501:2015 - OIML R76:2006
Accuracy class	III or IIII
Maximum number of scale verification divisions	10000 (class III); 1000 (class IIII)
Minimum input signal for scale verification division	0.2 µV/VSI
Working temperature	-10°C +40°C

LAUMAS[®] elettronica

MAIN FUNCTIONS

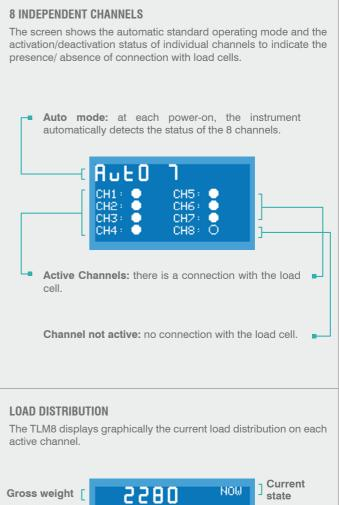
- 8 independent channels for load cells: monitoring and direct management of the individual load cells connected.
- Digital equalization: the instrument allows to equalize the connected load cells response, in a fast and reliable over time.
- Load distribution synoptic analysis on 8 channels with archive backups: storing, retrieving, printing.
- Automatic diagnostics: the instrument is designed to store the percentage value of load distribution for each channel. The diagnostic function makes comparisons between the recorded values and if a significant variation between the values is detected during normal operation, the instrument displays an alarm alternating with the weight value.

Depending on the weighing system type it's possible to perform:

- Load automatic diagnostics: load distribution control in constant barycentre systems (e.g. liquids silo).
- Automatic diagnostics on zero: check on load cells drift state (eg. silo, weighbridge, platformes).
- Event log: data backups archive in chronological order of the last 50 events related to calibrations, zero settings, errors and equalizations. The information can be stored, retrieved and printed.
- All TLM8 functions can be managed by a weight indicator W series connected via RS485 serial port (excluding indicators with graphic display).
- Transmission of the divisions for the 8 independent reading channels via RS485 (Modbus RTU) or fieldbus. Only the points of each load cell connected are transmitted, without any filter applied; the calculation of the weight value, the zero setting and calibration are performed by the customer.
- Connections to:
 - PLC via analog output.
 - PC/PLC via fieldbus.
 - PC/PLC via RS485 (up to 99 instruments with line repeaters, up to 32 without line repeaters).
 - W series weight indicator via RS485.
 - remote display and printer via RS485.
 - max. 16 load cells in parallel.
- Digital filter to reduce the effects of weight oscillation.
- Theoretical calibration (via keyboard) and real (with sample weights and the possibility of weight linearization up to 5 points).
- Tare weight zero setting.
- Automatic zero setting at power-on.
- Gross weight zero tracking.
- Semi-automatic tare (net/gross weight) and predetermined tare.
- Semi-automatic zero.
- Direct connection between RS485 and RS232 without converter.
- Hysteresis and setpoint value setting.
- **TCP/IP WEB APP** Integrated software in combination with Ethernet TCP/IP version, for supervision, management and remote control of the weight transmitter.

CE-M version: 2014/31/EU-EN45501:2015-OIML R76:2006

- Weight subdivisions displaying (1/10 e).
- Three operation mode: single interval or multiple ranges (max 3) or multi-interval (max 3).
- Net weight zero tracking.
- Calibration correction via keyboard is protected through seals for the access to a setting jumper or installer password or hardware device.
- Alibi memory (option on request).




Gross weight [ом 0855	state
% of distributed load Channels	9.7 6 13.8 14.9 5 20.3 6 32.5 7 ERROR 8 OFF	OFF Channel not active
	Bar chart ERR Coni prob	

The TLM8 displays graphically the load cells response signal in mV for each active channel.



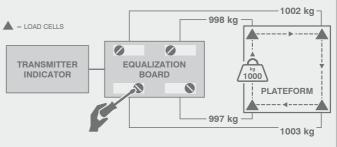
ISO 9001

LAUMAS[®] elettronica



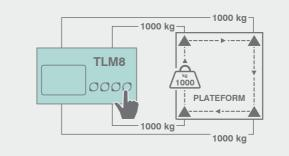
EQUALIZATION WITH JUNCTION BOXES

The equalization procedure with junction boxes and trimmer requires more manual steps and over time it can undergo drift phenomena over time, requiring subsequent repetitions of the same procedure.



DIGITAL EQUALIZATION

The TLM8 does not require the use of junction box, thanks to the support of 8 independent channels; furthermore the digital equalizer function simplifies the procedure to a single step and it is free of drift over time.



OPTIONS ON REQUEST

DESCRIPTION	CODE
Alibi memory	OPZWALIBI
IP67 ABS waterproof box 188x188x130 mm (4 fixing holes Ø4 mm; centre distance164x164 mm) - transparent cover - transparent cover; 8+3 PG9 cable glands-plugs - transparent cover; 8+3 PVC fittings for sheath	CASTLG CASTLG8PG9 CASTLG8GUA
- external keyboard - external keyboard; 8+3 PG9 cable glands-plugs - external keyboard; 8+3 PVC fittings for sheath	CASTLGTAST CASTLGTAST8PG9 CASTLGTAST8GUA

Rev. 00 del 12/03/2015

The Company reserves the right to make changes to the technical data, drawings and images without notice.

ISO 9001 ISO 14001